

375 Rabro Drive, Hauppauge, NY 11788 • Tele: 631-761-5555 • <u>www.mtllab.net</u> NYC DoB Special Inspection Agency #0230

INSP	PECTION	REP	ORT
-------------	---------	-----	-----

<u> </u>	REPORT #	

Page of

SAMPLES	TAKEN

Project: GI	REENACRES SCHOOL			Date: OCTOBER 15, 2019						
	41 HUNTINGTON AVENUE, SCARSDALE NY 10583				Job ID / MU	#:				
	lient: PARK EAST CONSTRUCTION						Weather: SUNNY			
Inspection '	Туре: NOI	SE AND DI	JST MONITORING		Contract	or:	PARK	K EAST		
Present At S					Sub-Con	tractor:				
General Are	ea: NORTI	HERN YAF	RD OF SCHOOL		CM/Desig	gner:				
Specific Loc	cation: NC	RTHERN	SIDE OF SCHOO	L 1st fl, 2nd	fl, BASEN	MENT				
Last Inspec	tion:				Building	Code Section	on:			
Reviewed	Drawing	s:								
Approved	Submitta	als								
прргочец	Other:									
Deficiency:					Resoluti	on:				
Request Fo	r Informa	tion:			I.					
Non-Confor	mance Re	eport:								
RFI#:	Issued	RFI#:	Answered	NCR # :	Issued	NCR # :[Resolved	NCR # : Open		
Observation	ns/Notes:									
Noise caused by ongoing construction in the perimeter of the school was monitored using a sound level meter. Readings were taken in the Basement Hallway (20 feet from construction). Readings were also taken in the second floor storage closet. An Average Noise level of 49.95dB was measured for the day. Dust Levels within the perimeter of the school were measured. These readings can be found in the chart on the next page. Daily PM2.5 Density = 2.0 Daily PM10 Density = 4.4 Work today included: - Excavation of dirt - Delivery of 3" stone - Removal of Soil										
Attachment	s/Photos	:								
Time on sit	e: 7:00	AM	_	T	ime off si	te: 3:30 F	PM			
Inspected W			ccept As Noted): [No:	Re-ins	spection Red	quired:	Work Completed:		
Inspector:	ER	ALD HYS	AJ Signa	ture:	All 1.		_ Certification:	:		

NOTICE: The field representative is on site solely to observe operation of the contractor identified, for the work identified and it's conformance to the contract documents, and report those operations to the client. The presence and activities of the field representative do not relieve the contractor's obligation to meet contractual requirements. The contractor retains sole responsibility for site safety and means/methods of construction sequences. The field representative is not responsible for identifying errors and omissions in the contract documents. Rev.11/14/17



375 RABRO DRIVE, HAUPPAUGE NY 11788 • TEL: (631) 761-5555 • www.mtllab.net NYC DoB Special Inspection Agency #0230

REPORT #

PHOTOS TAKEN

INSPECTION REPORT

Page of

Date	Time	Location	Sample	2.5 microns	10 microns	Temp	RH%
10/15/19	07:43	PUTNAM ROAD	1	2	3	65.3	41.8
	07:49	HUNTINGTON AVE	2	1	1	64.2	42.3
	07:55	SAGE TERRACE	3	1	3	65.8	43.1
	08:01	GYM	4	1	3	66.2	69.6
	08:06	1ST FLOOR	5	1	2	68.4	60.2
	08:12	2ND FLOOR	6	1	2	69.8	61.3
	09:43	BASEMENT	7	1	3	75.7	46.8
	09:49	1ST FLOOR	8	1	2	74.1	53.4
	09:55	2ND FLOOR	9	3	5	74.1	55.1
	10:00	2ND FLOOR STORAGE	10	2	5	74.3	48.2
	10:06	CAFETERIA	11	2	6	74.0	52.5
	10:12	SAGE TERRACE	12	2	5	72.4	40.2
	11:43	BASEMENT	13	1	2	71.6	41.0
	11:49	GYMNASIUM	14	2	4	71.4	58.0
	11:55	1ST FLOOR	15	8	20	71.8	55.5
	12:00	2ND FLOOR	16	3	7	72.9	57.1
	12:05	2ND FLOOR STORAGE	17	0	0	73.0	40.1
	12:10	PUTNAM ROAD	18	0	0	74.1	40.4

NOTICE

The field representative is on site solely to observe operation of the contractor identified, for the work identified and it's conformance to the contract documents, and report those operations to the client. The presece and activities of the field representative do not relieve the contractor's obligation to meet the contractual requirements. Th contractor retains sole responsibility for site safety and means/methods of construction seuces. The field representative is not responsible for identifying errors and omissions in the contract documents.



375 RABRO DRIVE, HAUPPAUGE NY 11788 • TEL: (631) 761-5555 • www.mtllab.net NYC DoB Special Inspection Agency #0230

REPORT	#

PHOTOS TAKEN

INSPECTION REPORT

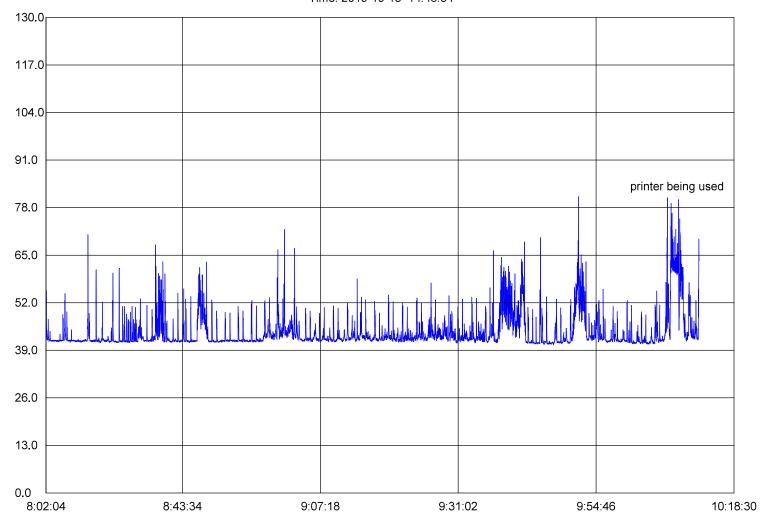
Page of

Date	Time	Location	Sample	2.5 microns	10 microns	Temp	RH%
October 15, 20)1\$ 13:43	Basement	19	1	3	72.7	43.0
	13:49	1st floor	20	2	6	72.0	60.3
	13:55	2nd floor	21	5	10	72.9	54.1
	14:01	2nd floor storage	22	3	4	73.1	53.0
	14:07	Cafeteria	23	4	8	74.1	56.8
	14:13	Sage terrace	24	1	2	73.5	44.5
				20			
-							

NOTICE

The field representative is on site solely to observe operation of the contractor identified, for the work identified and it's conformance to the contract documents, and report those operations to the client. The presece and activities of the field representative do not relieve the contractor's obligation to meet the contractual requirements. Th contractor retains sole responsibility for site safety and means/methods of construction seuces. The field representative is not responsible for identifying errors and omissions in the contract documents.

Standard Sound Level Meter RealTime Graph Time: 2019-10-15 14:48:54



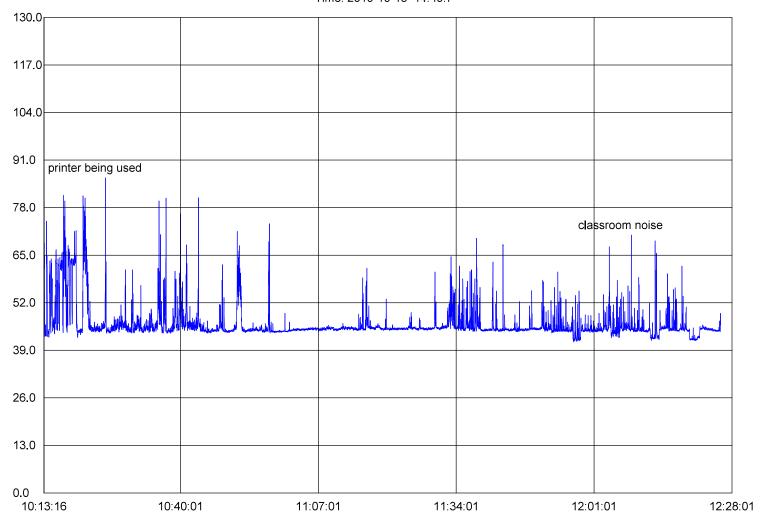
 Start Time:
 15-10-2019,8:02:04

 Maxnum:
 81.00
 15-10-2019,9:51:46

 Minnum:
 40.50
 15-10-2019,9:47:29

Sample Rate: 1.00 Average: 43.98 **BASEMENT HALLWAY AM #1**

Standard Sound Level Meter RealTime Graph Time: 2019-10-15 14:49:7



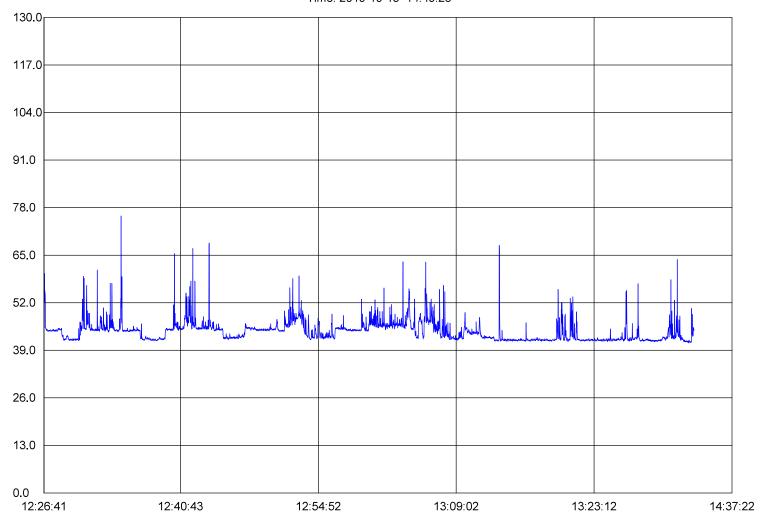
 Start Time:
 15-10-2019,10:13:16

 Maxnum:
 86.10
 15-10-2019,10:25:21

 Minnum:
 41.30
 15-10-2019,11:57:02

Sample Rate: 1.00 Average: 46.10 **BASEMENT HALLWAY #2**

Standard Sound Level Meter RealTime Graph Time: 2019-10-15 14:49:23



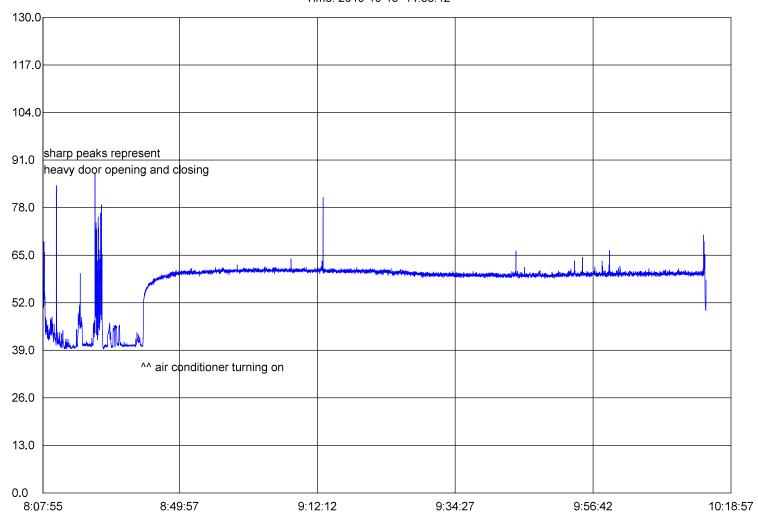
 Start Time:
 15-10-2019,12:26:41

 Maxnum:
 75.70
 15-10-2019,12:34:37

 Minnum:
 41.00
 15-10-2019,13:32:54

Sample Rate: 1.00 Average: 44.18 **BASEMENT HALLWAY #3**

Standard Sound Level Meter RealTime Graph Time: 2019-10-15 14:53:12



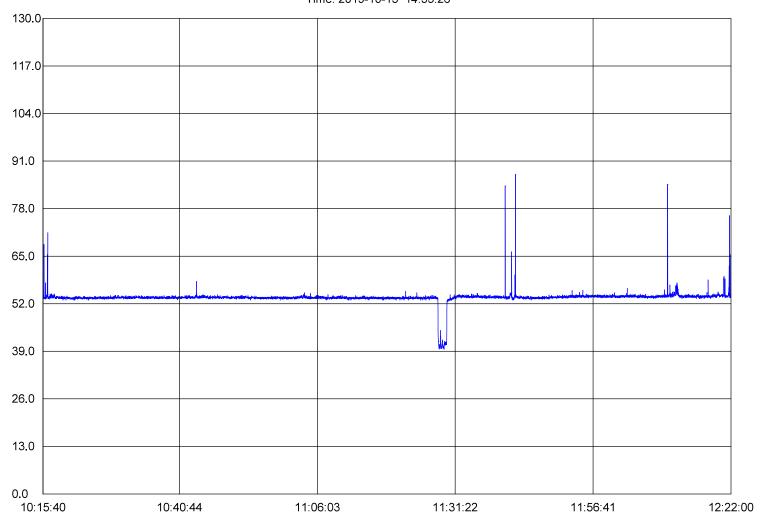
 Start Time:
 15-10-2019,8:07:55

 Maxnum:
 87.40
 15-10-2019,8:36:20

 Minnum:
 39.40
 15-10-2019,8:31:24

Sample Rate: 1.00 Average: 57.46 2nd floor storage #1

Standard Sound Level Meter RealTime Graph Time: 2019-10-15 14:53:26



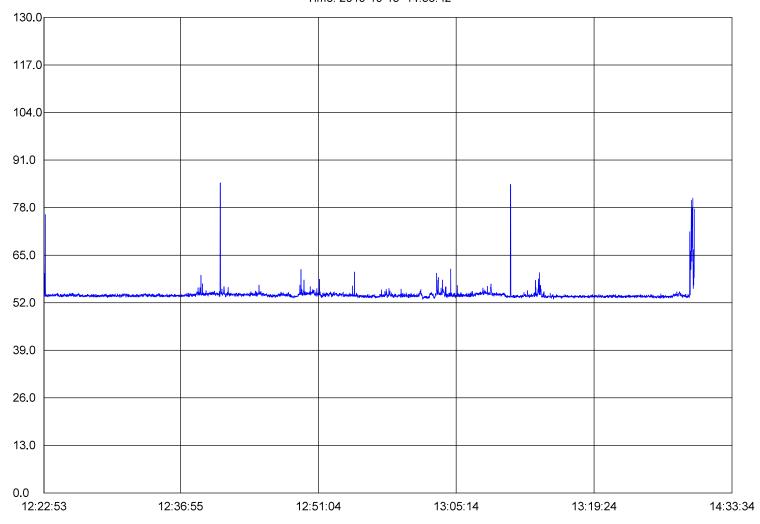
 Start Time:
 15-10-2019,10:15:40

 Maxnum:
 87.40
 15-10-2019,11:42:27

 Minnum:
 39.50
 15-10-2019,11:29:20

Sample Rate: 1.00 Average: 53.65 2nd floor storage 2

Standard Sound Level Meter RealTime Graph Time: 2019-10-15 14:53:42



 Start Time:
 15-10-2019,12:22:53

 Maxnum:
 84.70
 15-10-2019,12:40:59

 Minnum:
 53.00
 15-10-2019,13:01:47

Sample Rate: 1.00 Average: 54.18 2nd floor storage 3