

375 Rabro Drive, Hauppauge, NY 11788 • Tele: 631-761-5555 • <u>www.mtllab.net</u> NYC DoB Special Inspection Agency #0230

INSPECTION REPORT

REPORT #

Page of

CA	NA.	1D	EC	TAKEN	
JЛ	TAI	I L	LL D	LAILEIN	

Project: (Greenacres School	Date: 10/16/19					
Address:	41 Huntington Avenue, Scarsdale NY	10583	Job ID/ MU#:				
	ark East Construction		Weather: Cloudy				
Increastion '	Funo: N. I. I. N. I.	Contractor: Doul- I	74				
Danas As C	Noise and Dust Monitoring	Contractor: Park East					
Present At Site: 7:00AM Sub-Contractor:							
General Area: Northern Yard of School CM/Designer:							
Specific Location: Northern Side of school 1st, 2nd floor, Basement							
Last Inspec	Last Inspection: Building Code Section:						
Reviewed	Drawings:						
Approved	Submittals		_				
	Other:						
Deficiency:		Resolution:					
Request For	r Information:						
Non-Confor	mance Report:						
RFI # : Issued RFI # : Answered NCR # : Issued NCR # : Resolved NCR # : Open							
Observations/Notes:							
Noise caused by ongoing construction in the perimeter of the school was monitored using a sound							
level meter. Readings were taken in the basement hallway (20 feet from construction), next to the							
work performed today.							
An Average noise level of 49.00 dB was measured for the day							
Dust Levels within the Perimeter of the school were measured. These Readings can be found in							
the chart on the next page. Daily PM2.5 density = 2.0, PM10 density = 4.8							
Work today included: Excavating dirt (CAT360), Delivery of 3" stones, removal of soil/forms							
Attachment	s/Photos:						
Time on sit	e: 7:00 AM _T	ime off site: 3:30 P	M				
nspected W	ork Satisfactory (Except As Noted): X No:	Re-inspection Req	uired: Work Completed:				
nspector: E	rald HysajSignature:	All to	Certification:				

NOTICE: The field representative is on site solely to observe operation of the contractor identified, for the work identified and it's conformance to the contract documents, and report those operations to the client. The presence and activities of the field representative do not relieve the contractor's obligation to meet contractual requirements. The contractor retains sole responsibility for site safety and means/methods of construction sequences. The field representative is not responsible for identifying errors and omissions in the contract documents. Rev.11/14/17



375 RABRO DRIVE, HAUPPAUGE NY 11788 • TEL: (631) 761-5555 • www.mtllab.net NYC DoB Special Inspection Agency #0230

REPORT #

PHOTOS TAKEN

INSPECTION REPORT

Page of

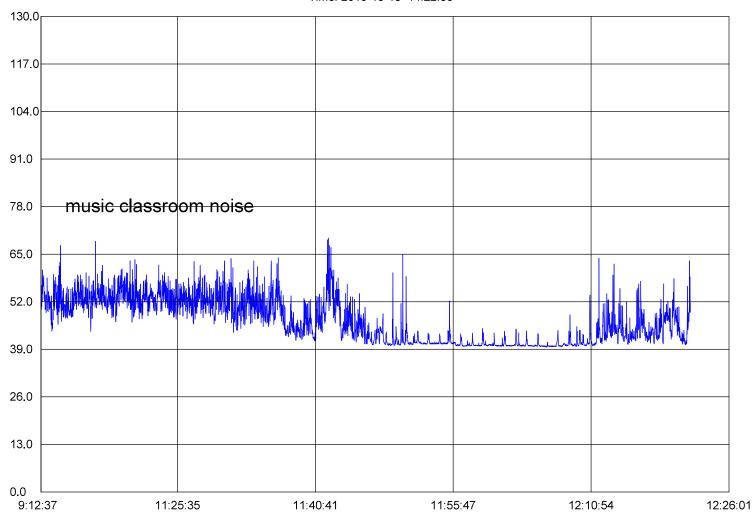
October

Date	Time	Location	Sample	2.5 microns	10 microns	Temp	RH%
r 16 ,201	9 09 03	Putnam road	1	0	0	61.3	62.1
	09 10	Huntington avenue	2	1	2	60.8	63.4
	09 49	Sage Terrace	3	1	1	60.1	64.5
	10 00	BASEMENT	4	1	3	63.0	60.2
	10 06	1ST FLOOR	5	2	6	64.2	63.1
	10 12	2ND FLOOR	6	3	5	65.8	64.5
	11 30	BASEMENT	7	1	4	63.4	63.4
	11 36	1ST FLOOR	8	3	9	67.3	62.0
	11 42	2ND FLOOR	9	2	4	68.4	61.4
	12 15	1ST FLOOR	10	3	7	69.6	62.5
	12 20	2ND FLOOR	11	4	8	71.4	63.4
	12 26	2ND FLOOR CLOSET	12	1	2	70.3	61.9
	13 43	BASEMENT	13	2	3	71.0	58.8
	13:49	1ST FLOOR	14	1	4	70.3	68.2
	13:55	2ND FLOOR	15	2	6	70.2	66.0
	14:00	2ND FLOOR CLOSET	16	1	3	71.4	68.8
	14:06	CAFETERIA	17	7	15	70.2	67.0
	14:12	LIBRARY	18	1	4	71.0	68.5

NOTICE

The field representative is on site solely to observe operation of the contractor identified, for the work identified and it's conformance to the contract documents, and report those operations to the client. The presece and activities of the field representative do not relieve the contractor's obligation to meet the contractual requirements. Th contractor retains sole responsibility for site safety and means/methods of construction seuces. The field representative is not responsible for identifying errors and omissions in the contract documents.

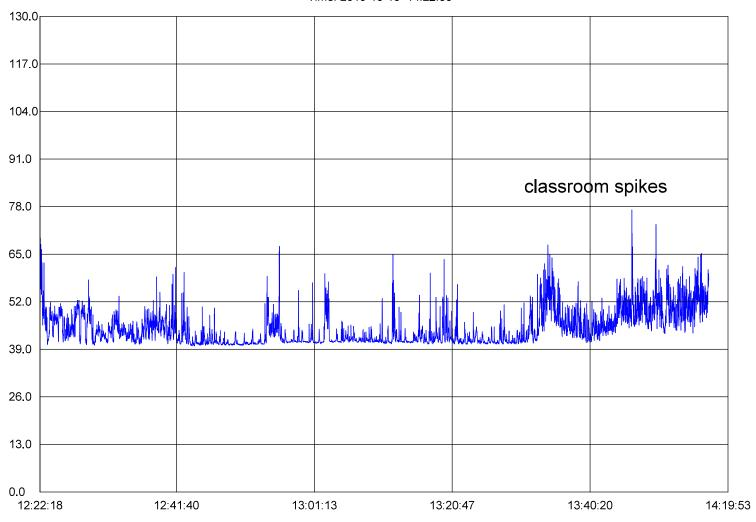
Standard Sound Level Meter RealTime Graph Time: 2019-10-16 14:22:38



Start Time: 16-10-2019,09:12:37 Maxnum: 69.40 16-10-2019,11:42:07 Minnum: 39.60 16-10-2019,12:05:54

Sample Rate: 1.00 Average: 46.66 **BASEMENT HALLWAY 1**

Standard Sound Level Meter RealTime Graph Time: 2019-10-16 14:22:50



 Start Time:
 16-10-2019,12:22:18

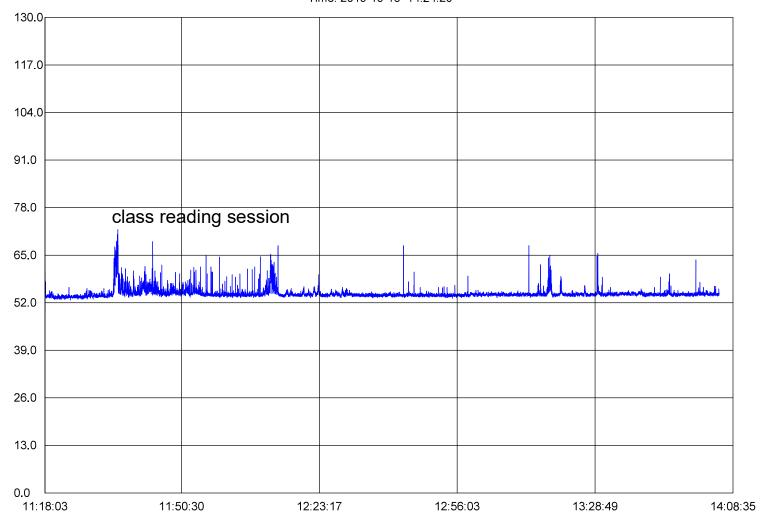
 Maxnum:
 77.10
 16-10-2019,13:46:16

 Minnum:
 39.90
 16-10-2019,12:43:55

Sample Rate: 1.00 Average: 44.60

BASEMENT HALLWAY 2

Standard Sound Level Meter RealTime Graph Time: 2019-10-16 14:24:20



 Start Time:
 16-10-2019,11:18:03

 Maxnum:
 72.00
 16-10-2019,11:35:23

 Minnum:
 49.20
 16-10-2019,11:18:03

Sample Rate: 1.00 Average: 54.50 **LIBRARY**