

### 375 Rabro Drive, Hauppauge, NY 11788 • Tele: 631-761-5555 • <u>www.mtllab.net</u> NYC DoB Special Inspection Agency #0230

I	N	SP	FC	CIO	N	REP	OI	₹Т
1	T.A.	ЭF	EC.	$\mathbf{I}$	11.	NLI	V	11

REPORT #		
SAMPLES TAKEN		

Page of

Project: (	Greenacres School	Date: 10/22/19					
Address: 41 Huntington Avenue, Scarsdale NY 10583				Job ID/ MU#:			
Client: P	ark East Construction		Weather: Cloudy				
Inspection '	Type: Naise and Dust Manitonias	Contractor: Park I					
Present At	Type: Noise and Dust Monitoring Site: 7:00AM	Sub-Contractor:	zasi				
General Are		CM/Designer:					
	Northern Yard of School Cation: Northern Side of school 1st, 2nd		<u> </u>				
Last Inspec		Building Code Section		=			
	Drawings:	Daniang sout struc					
Reviewed	Submittals						
Approved	Other:						
Deficiency:		Resolution:					
Request Fo	r Information:			5			
Non-Confor	rmance Report:						
RFI # : Issued RFI # : Answered NCR # : Issued NCR # : Resolved NCR # : Open							
Observation	ns/Notes:						
Noise caused by ongoing construction in the perimeter of the school was monitored using a sound level meter. Readings were taken in the basement hallway (20 feet from construction), next to the work performed today.  An Average noise level of 48.24 dB was measured for the day  Dust Levels within the Perimeter of the school were measured. These Readings can be found in the chart on the next page. Daily PM2.5 density = 2.4, PM10 density = 5.0  Work today included: Excavating dirt (CAT360), Delivery of 3" stones, removal of soil/forms							
Attachment	ts/Photos:						
Time on sit	te: 7:00 AM T	ime off site: 3:30 P	'M				
•	ork Satisfactory (Except As Noted): X No:	Re-inspection Req	uired:	Work Completed:			

NOTICE: The field representative is on site solely to observe operation of the contractor identified, for the work identified and it's conformance to the contract documents, and report those operations to the client. The presence and activities of the field representative do not relieve the contractor's obligation to meet contractual requirements. The contractor retains sole responsibility for site safety and means/methods of construction sequences. The field representative is not responsible for identifying errors and omissions in the contract documents. Rev.11/14/17



## 375 RABRO DRIVE, HAUPPAUGE NY 11788 • TEL: (631) 761-5555 • www.mtllab.net NYC DoB Special Inspection Agency #0230

REPORT #

PHOTOS TAKEN

INSPECTION REPORT

Page of

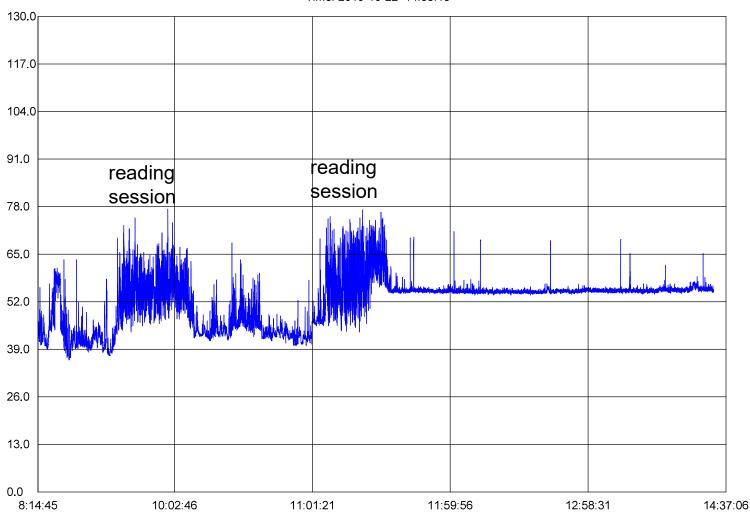
October

Date	Time	Location	Sample	2.5 microns	10 microns	Temp	RH%
22 ,2019	08:13	PUTNAM ROAD	1	0	1	66.1	53.8
	08:20	HUNTINGTON AVENUE	2	1	3	66.4	54.0
	08:26	SAGE TERRACE	3	1	5	66.5	55.0
	09:00	2ND FLOOR LIBRARY	4	2	4	66.1	55.7
	09:05	2ND FLOOR STORAGE	5	3	6	67.3	60.5
	09:11	BASEMENT	6	1	4	68.0	54.0
	10:43	1ST FLOOR	7	3	7	67.4	55.4
	10:49	2ND FLOOR	8	2	5	66.7	56.8
	10:55	2ND FLOOR CLOSET	9	4	9	67.3	57.5
	11:00	CAFETERIA	10	5	10	68.4	60.4
	11:06	GYMNASIUM	11	2	5	68.9	63.5
	11:12	2ND FLOOR SORAGE	12	3	7	71.8	66.4
	12:43	BASEMENT	13	4	6	69.4	64.1
	12:49	1ST FLOOR	14	5	9	70.4	63.9
	12:55	2ND FLOOR	15	3	5	71.0	64.7
	13:43	2ND FLOOR CLOSET	16	1	2	69.4	65.1
	13:49	GYMNASIUM	17	3	6	70.5	69.1
	13:55	CAFETERIA	18	2	2	71.5	67.1
	14:00	BASEMENT	19	1	' 1	72.4	68.1
	14:05	1ST FLOOR	20	2	3	73.1	68.7
	14:11	2ND FLOOR	21	3	4	73.0	69.3

### NOTICE

The field representative is on site solely to observe operation of the contractor identified, for the work identified and it's conformance to the contract documents, and report those operations to the client. The presece and activities of the field representative do not relieve the contractor's obligation to meet the contractual requirements. Th contractor retains sole responsibility for site safety and means/methods of construction seuces. The field representative is not responsible for identifying errors and omissions in the contract documents.

#### Standard Sound Level Meter RealTime Graph Time: 2019-10-22 14:53:13



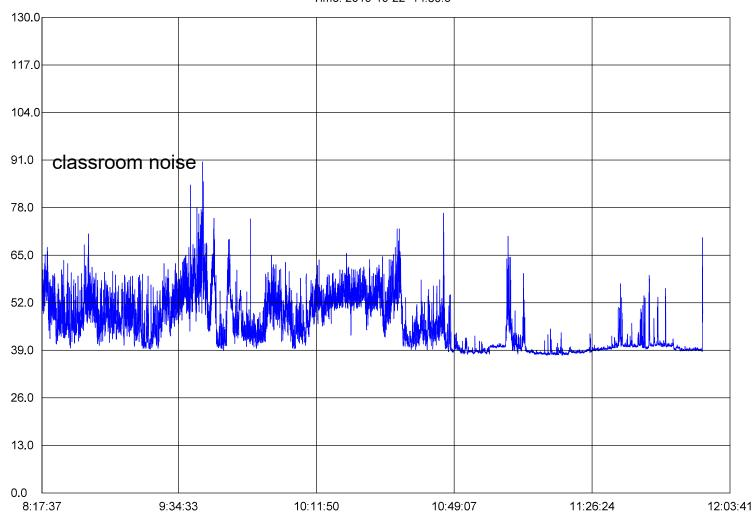
 Start Time:
 22-10-2019,8:14:45

 Maxnum:
 77.30
 22-10-2019,9:59:57

 Minnum:
 36.10
 22-10-2019,9:17:59

Sample Rate: 1.00 Average: 52.08 **LIBRARY** 

# Standard Sound Level Meter RealTime Graph Time: 2019-10-22 14:50:3



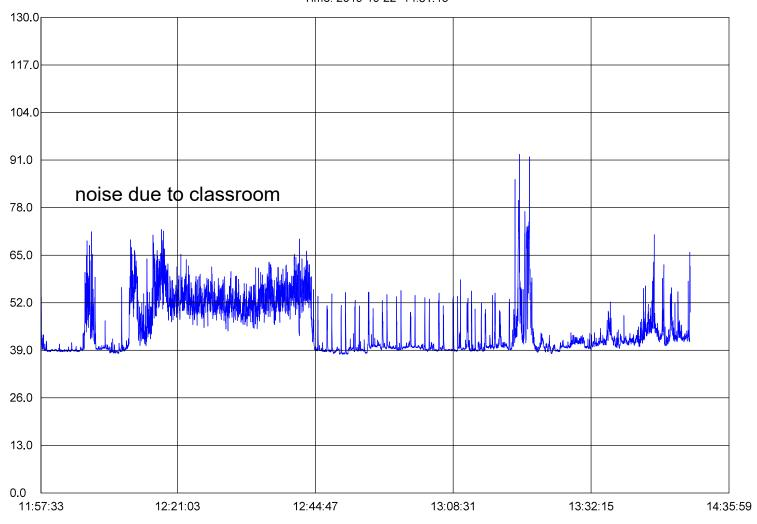
 Start Time:
 22-10-2019,8:17:37

 Maxnum:
 90.50
 22-10-2019,9:41:06

 Minnum:
 37.60
 22-10-2019,11:14:09

Sample Rate: 1.00 Average: 46.00 basement 1

# Standard Sound Level Meter RealTime Graph Time: 2019-10-22 14:51:13



 Start Time:
 22-10-2019,11:57:33

 Maxnum:
 92.60
 22-10-2019,13:19:56

 Minnum:
 37.90
 22-10-2019,12:48:58

Sample Rate: 1.00 Average: 44.81 basement 2